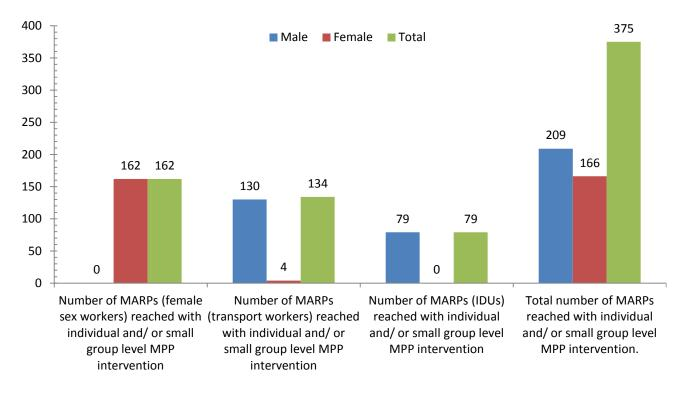
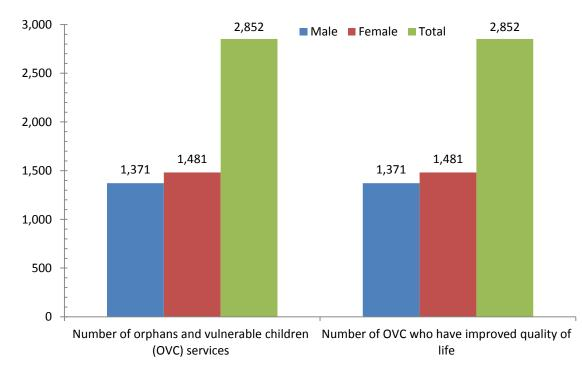


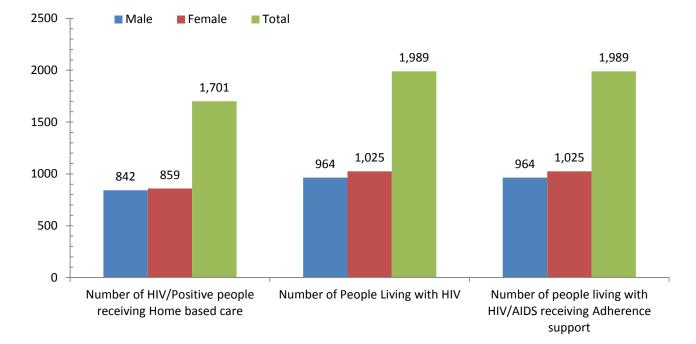
# Fact Sheet: Mid-Year Report January – June 2016

MARPS

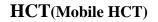


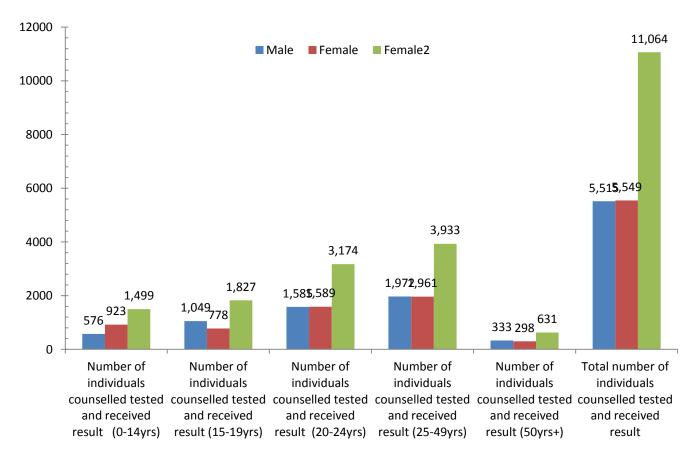
## Vulnerable Children (VC)

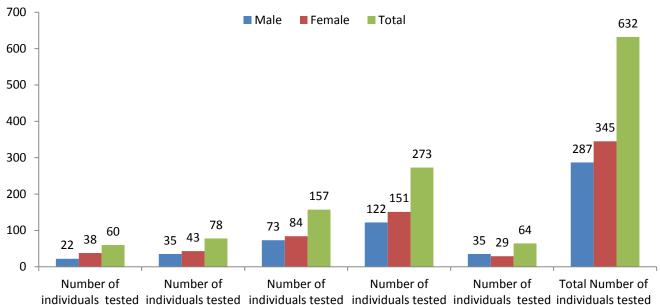




#### **PALLIATIVE CARE: HBC**

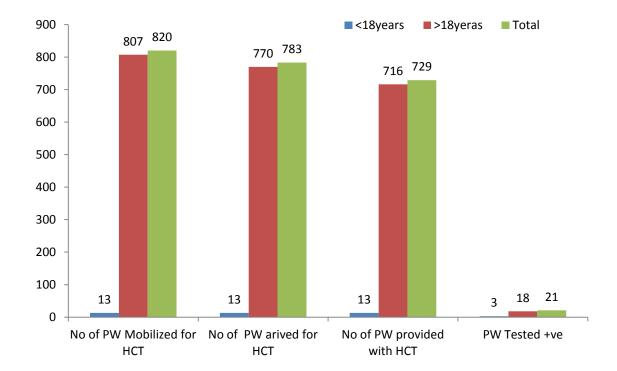






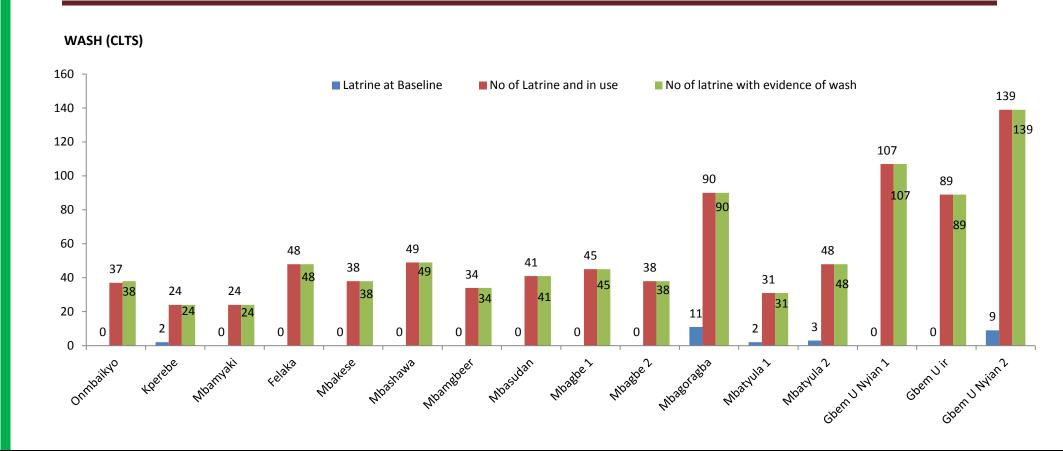
## HCT (Positive)

individuals tested individuals tested individuals tested individuals tested individuals tested individuals tested positive (0-14yrs) positive (15-19yrs) positive (20-24yrs) positive (25-49yrs) positive(50yrs+) positive



**PMTCT** 

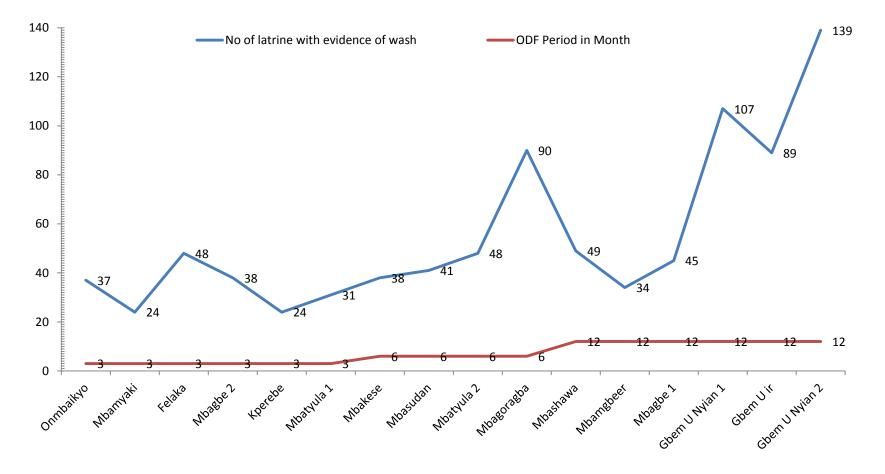
#### MID YEAR FACT SHEET 2016



N	a <mark>me</mark> of	Onmbaikyo	Kperebe	Mbamyaki	Felaka	Mbakese	Mbashawa	Mbamgbeer	Mbasudan		Mbagbe	Mbagoragba	Mbatyula	Mbatyula	Gbem	Gbem	Gbem
C	<mark>mm</mark> unity										2		1	2	U	U ir	U
										Mbagbe					Nyian		Nyian
										1					1		2
N	o <mark>of</mark> HH	37	24	24	48	38	49	34	41	45	38	90	31	48	107	89	136
P	p <mark>ula</mark> tion	591	480	559	697	581	733	674	708	511	443	868	613	806	1135	881	1257

#### MID YEAR FACT SHEET 2016

#### Period Reached ODF (by Month)

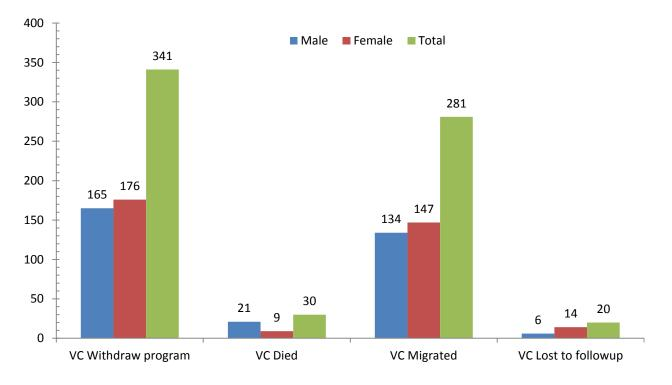


## FIRST STEP NASARAWA: Mid-Year Report January – June 2016

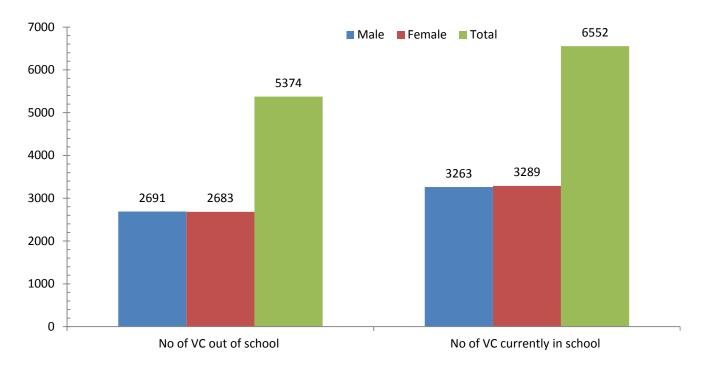


## **Vulnerable Children Enrolled**

## Vulnerable Children out of The Program



## **Out of School Children**



### **School Attendance Record**

No of VC out of school

• No of VC currently in school

**Out-of-School Children by Sex** 

